





ANNUAL CONFERENCE 2025

MARCH 14, 2025

BMW GROUP STATEMENT ON FULL YEAR 2024 RESULTS.

WALTER MERTL

MEMBER OF THE BOARD OF MANAGEMENT
OF BMW AG, FINANCE



BMW Group Annual Conference March 2025 - 2 -

BMW GROUP ACHIEVES ADJUSTED GUIDANCE IN ALL PARAMETERS IN FY 2024.

Staying our strategic course with consistency

Q4 2024 with sequential improvement on Q3, which was impacted by delivery stops related to Integrated Braking System

Peak levels of R&D and Capital Expenditure reached in 2024; both will decrease meaningfully in 2025

Resilience through flexibility in global operations

Sales worldwide: 2,450,854 vehicles

BEV Sales worldwide: 426,594 units (17.4% of total sales)



BMW GROUP.

Year-on-year decrease driven by Integrated Braking System and China.

	2024	2023	Change
Group Revenues [in m€]	142,380	155,498	-8.4%
Group Earnings before tax [EBT; in m€]	10,971	17,096	-35.8%
Group EBT Margin [in %]	7.7%	11.0%	-3.3%-pts
Earnings per share [in €]	11.62	17.67	-34.2%



BMW Group Annual Conference March 2025 - 4 -

BMW GROUP.

Segment performance.

	2024	2023	Change
Automotive Segment EBIT [in m€] EBIT Margin [in %]	7,893	12,981	-39.2%
	6.3	9.8	-3.5%-pts
Motorcycles Segment EBIT [in m€] EBIT Margin [in %]	198	259	-23.6%
	6.1	8.1	-2.0%-pts
Financial Services Segment EBT [in m€] RoE [in %]	2,538	2,962	-14.3%
	15.1	17.2	-2.1%-pts
Other Entities Segment EBT [in m€]	837	-100	-
Eliminations EBT [in m€]	-146	1,334	



BMW Group Annual Conference March 2025 - 5 -

AUTOMOTIVE RETAIL UNITS, BEV UNITS, AUTO REVENUE AND AUTO EBIT.

Sequential development 2023 and 2024.



BMW Group Annual Conference March 2025

AUTOMOTIVE SEGMENT EBIT.

Year-on-year development impacted by volume decrease & pricing headwinds.

[in bn€]






BMW Group Annual Conference March 2025 -7 -

R&D EXPENDITURE AT PEAK LEVEL.

Continued implementation of electrification and digitalization strategy.

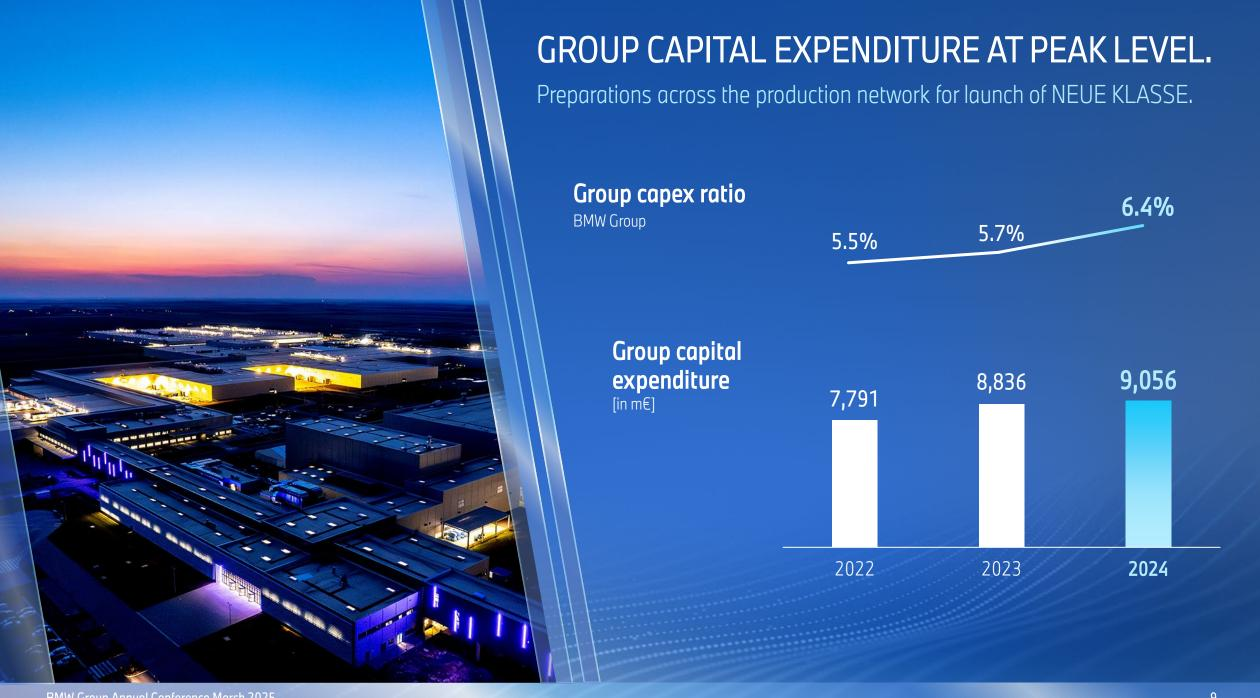









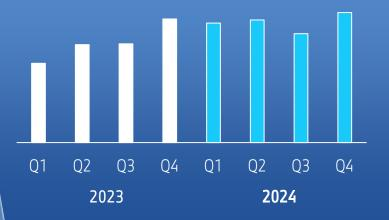
BMW Group Annual Conference March 2025





BMW Group Annual Conference March 2025 - 10 -

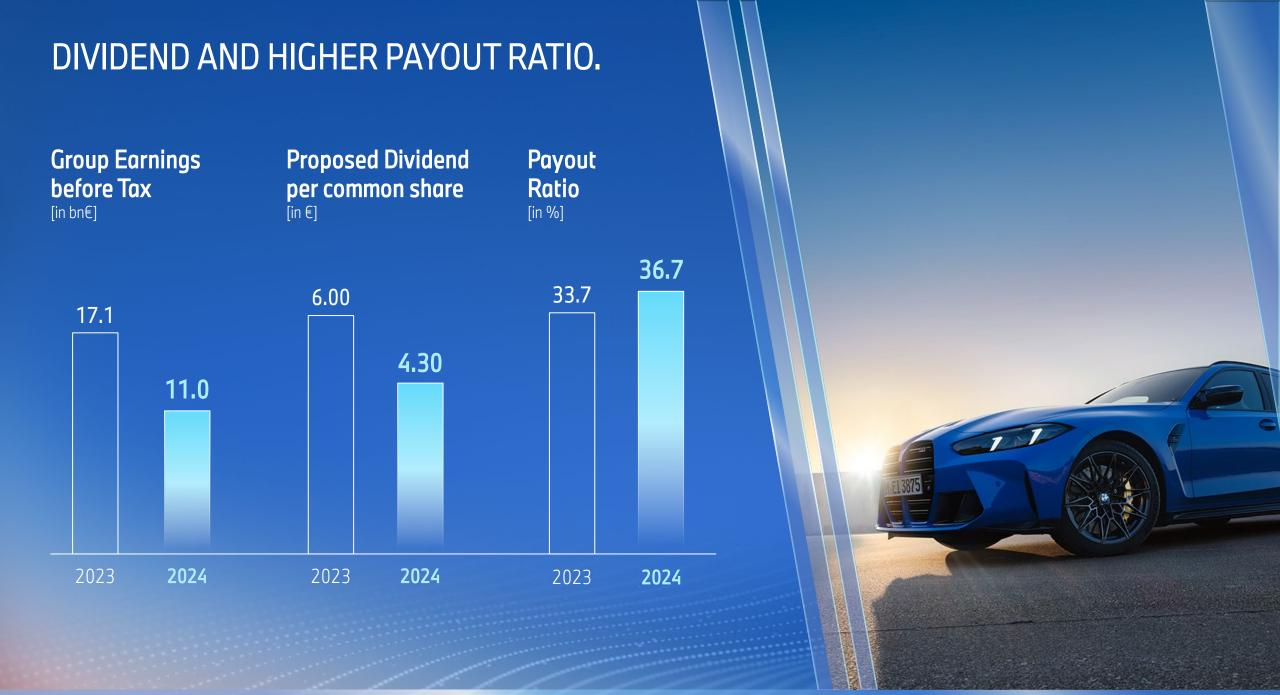
New Contract Development 2023 vs 2024



FINANCIAL SERVICES SEGMENT.

Solid growth in new contracts over the year.

	2024	2023	Change
Penetration Rate	42.6%	38.2%	+4.4%-pts
New contracts with customers	1,693,876	1,542,514	+9.8%
Total volume of new customer contracts [in m€]	64,519	57,333	+12.5%
Earnings before tax [EBT; in m€]	2,538	2,962	-14.3%
Return on Equity	15.1%	17.2%	-2.1%-pts



BMW Group Annual Conference March 2025 - 12 -

OUTLOOK 2025.





- Group earnings before tax
 At previous year's level
- Size of workforce
 At previous year's level



AUTOMOTIVE

- Deliveries
 Slight increase
- **EBIT margin**Between 5 and 7%
- **Return on Capital Employed**Between 9 and 13%



MOTORCYCLES

- Deliveries
 Slight increase
- **EBIT margin**Between 5.5 and 7.5%
- Return on Capital Employed
 Between 13 and 17%



FINANCIAL SERVICES

Return on EquityBetween 13 and 16%

For terminology and ranges the BMW Group uses as a basis when forecasting key performance indicators, see p. 428 in the BMW Group Report 2024

BMW Group Annual Conference March 2025

BMW GROUP: FOCUS ON LONG-TERM VIEW AS WELL AS OPERATIONAL EXCELLENCE.

Long-term strategic planning paired with operational excellence

Free Cash Flow in 2025: >5 billion euros

Commitment to our long-term target corridor of 8-10% EBIT margin in the Automotive Segment

Turnaround in cost structures – R&D, Capex and Operational Costs

Strong brand, emotional products and tech innovation as the foundation for success

NEUE KLASSE: benefits from investments start hitting the road this year



BMW Group Annual Conference March 2025 - 14 -

CONSUMPTION AND EMISSION DATA.

BMW iX xDrive45.

Power consumption in kWh/100km WLTP (combined): 21.8; CO₂ emissions in g/km: 0.

BMW i4 M50.

Power consumption in kWh/100km WLTP (combined): 22.0 - 17.5; CO₂ emissions in g/km: 0.

BMW i5 M60.

Power consumption in kWh/100km WLTP (combined): 20.6 – 18.2; CO₂ emissions in g/km: 0.

BMW X3 M50 xDrive.

Fuel consumption in I/100km WLTP (combined): 8.3 - 7.7; CO_2 emissions in g/km: 189 - 175; CO_2 class(es): G - F.

BMW M3 Touring.

Energy consumption: 10,5 I/100 km (WLTP); CO_2 emissions combined: 238 g/km (WLTP); CO_2 class: G